

Recalling the sign of victory, the YO table is successful thanks to its versatility, meeting all needs as a top in work and relaxation spaces. Thanks to its off-centre base and its Y-shaped leg, the tabletop, available in various geometric shapes, perfectly aligns with armchairs and sofas. Height-adjustable, it is as handy as a small desk.

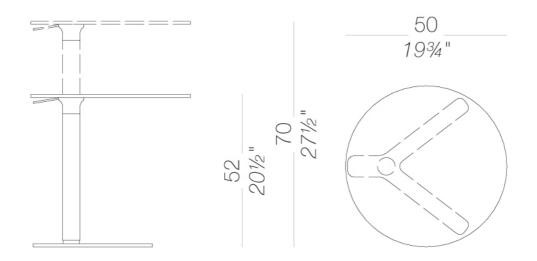






## | T80 Round side table Height-adjustable Ø50 H.52÷70

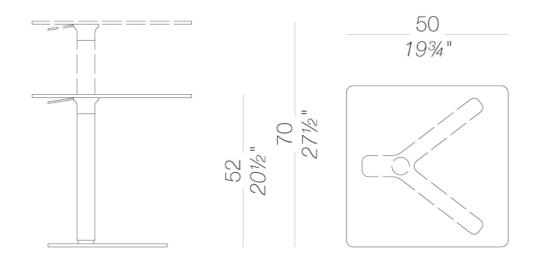
Height adjustable side table with block-lift for the top. Metal base, column and fi xing plate powder coated. Tops in several shapes in plywood of birch wood veneered with visible edge or in HPL Fenix® 10 mm. Felt glides under the base.





## | T80Q Height-adjustable square side table 50x50 H.52÷70

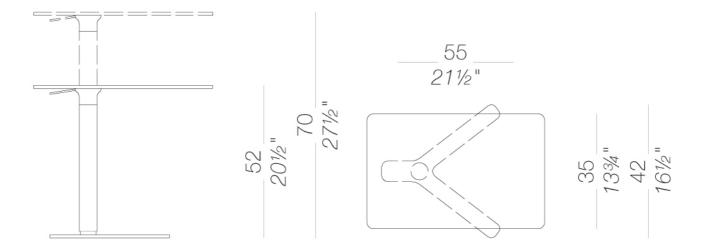
Height adjustable side table with block-lift for the top. Metal base, column and fixing plate powder coated. Tops in several shapes in plywood of birch wood veneered with visible edge or in HPL Fenix® 10 mm. Felt glides under the base.





## | T80R Height-adjustable side table 55x35 H.52÷70

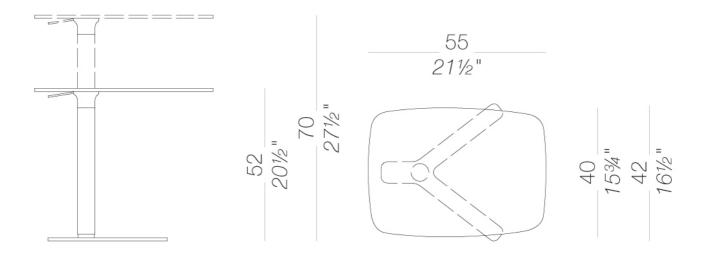
Height adjustable side table with block-lift for the top. Metal base, column and fixing plate powder coated. Tops in several shapes in plywood of birch wood veneered with visible edge or in HPL Fenix® 10 mm. Felt glides under the base.





## | T80E Height-adjustable rectangular side table 55x40 H.52÷70

Height adjustable side table with block-lift for the top. Metal base, column and fixing plate powder coated. Tops in several shapes in plywood of birch wood veneered with visible edge or in HPL Fenix® 10 mm. Felt glides under the base.



#### frame



powder coating white

#### top



Londra

1 Colors

HPI 10 mm

HPL fenix ariaio

HPI 10 mm

HPL 10 mmHPL 10 mmblack HPL fenixwhite HPL fenix1 Colors1 Colors

HPI 10 mm

Jaipur

HPL fenix rosso



wood

blanched oak

boow



black open pore

wood oak dark walnut 1 Colors

### consult the porfolio for the range of colors, fabrics, eco-leather, soft-leather.

### use and maintenance instructions

Clean all parts in wood, leather, fabric and metal with a damp cloth or a diluted neutral cleaner. Do not use cleaners with alcohol, bleach, solvent or abrasive products. Any liquid spilt on the product must be wiped up immediately. When lifting or moving the product, hold it on the structure and not under the seat. The product should not be subjected to unbalanced weights, as it is designed for a proper rest on the foothold (on four legs or on the base). Our company relieves from any responsibility in case of damage caused to fragile floors. Avoid any improper use of the product: do not step on the product, on the footrest or on the armrests. Avoid any movements that could compromise the proper functionality of the product or the safety of the users. Wood and leather, being natural materials, could be easily damaged. Small impurities or imperfections are within quality standard range. Do not expose the product to weather conditions or atmospheric agents, nor to heat sources over 40°C. Also products for outdoor use could be afflicted by atmospheric agents. The product could undergo possible exterior changes due to particular exposure to heat, humidity and saltiness. An appropriate and frequent maintenance and cleaning of the product enhances its durability. The product could change colour and shade, if exposed to direct sunlight. Maintenance has to be carried out by experienced staff. Dispose of the package only after assembling the product, in order to avoid the loss of ironmongery and components. Once the product has been dismantled, the product itself or its components must be given to the public garbage disposal system, according to the legislation in force.




YO Č





Versatility always wins. And YO is the brightest example. Even on a day when the sun prefers to hide away. Just place this side table near an armchair or a sofa. Just see how its off-centre base support allows the most acrobatic combinations and ensures stability for the top, available in various geometric shapes. All this is enough to immediately restore serenity.

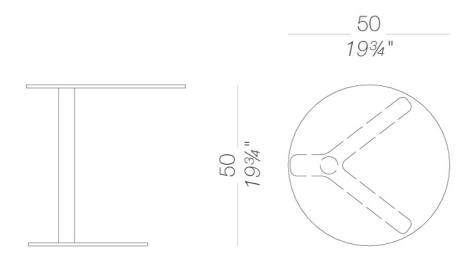






## ET80 | outdoor side table with round top Ø50 H50 🖄

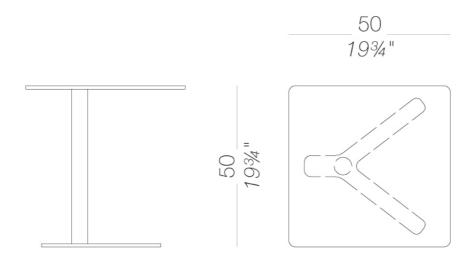
Outdoor side table with base, column and top fixing plate in stainless steel 304 all powder coated polyester. Tops in several shapes and finishes in HPL Fenix® 10 mm. Rubber glides under the base.





### ET80Q | outdoor side table with square top 50x50 H50 🖄

Outdoor side table with base, column and top fixing plate in stainless steel 304 all powder coated polyester. Tops in several shapes and finishes in HPL Fenix® 10 mm. Rubber glides under the base.

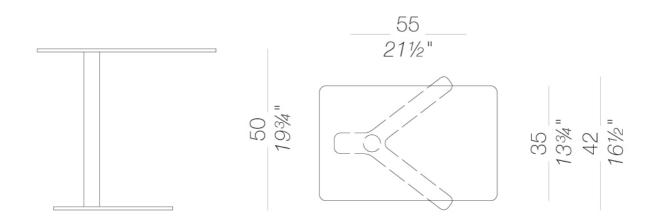


www.lapalma.it



### ET80R | outdoor side table with rectangular top 55x35 H50 🖄

Outdoor side table with base, column and top fixing plate in stainless steel Aisi 316L all powder coated polyester. Tops in several shapes and finishes in HPL Fenix® 10 mm. Rubber glides under the base.

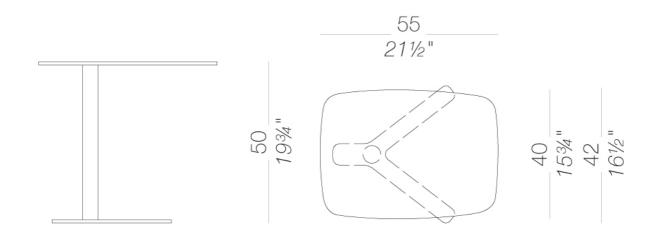


### www.lapalma.it



## ET80E | outdoor side table with rounded-corner rectangular top 55x40 H50 🖄

Side table with base, column and top fixing plate in stainless steel 304 all powder coated polyester. Tops in several shapes and finishes in HPL Fenix® 10 mm. Rubber glides under the base.





### frame

powder coating
black

powder coating white 1 Colors

#### top

1 Colors



HPI 10 mm HPI 10 mm



HPL 10 mm black HPL fenix 1 Colors

white HPL fenix HPL fenix grigio <sup>1 Colors</sup> Londra 1 Colors

HPL fenix rosso Jaipur 1 Colors

### consult the folder of materials for the range of colors

### use and maintenance instructions

Plastic materials, even if intended for outdoor use, may still be attacked over time by particular atmospheric pollutants (e.g. acid rain, high concentration of PM10, nitrogen oxides, hydrocarbons, etc.). Any changes in the surface and in colours may therefore occur under particular conditions of exposure and cannot be considered grounds for any claims.

Do not use detergents containing bleach, hydrochloric acid or products containing chloride on any metal parts. Salt, limescale or acid (from coffee, wine, orange juice, tomato juice, lemon, etc.) may discolour stainless steel parts if they are not promptly cleaned. Products or parts made of stainless steel used near the sea or in interior fittings of swimming pools require more frequent cleaning to remove chloride deposits and prevent corrosion and chemical attack of the external surface. Stains on stainless steel surfaces must be promptly cleaned. If left for a long time they can become permanent.

To prolong the life of the product, clean the surfaces regularly, dry them with a clean cloth and remove any stagnant water, especially if exposed in locations with a high level of humidity or a marine climate.

When not in use, we recommend storing in sheltered places and covering with waterproof protection. In this case, it is advisable to remove the cover and ventilate the product frequently and regularly to avoid the onset of any mould or stains due to damp.

THE WARRANTY WILL NOT COVER DEFECTS OR IMPERFECTIONS RESULTING FROM THE PASSAGE OF TIME OR TO WEAR AND TEAR DUE TO THE NORMAL USE OF THE PRODUCT.